



<b>SUBJECTS</b>	<u>ASSIGNMENT</u>
ENGLISH	• "Reading on a daily basis should become a routine as brushing your teeth
The state of the s	before bedtime. Reading for pleasure on a daily basis can improve fluency and
	nurture a love for reading". So read one page of the English Text Book and
	Story Books.
HINDI	• सप्ताह में 3 बार एक पेज सुलेख करें एवं एक कहानी पढ़ें. कहानी का
	संदेश समझें और नए शब्दों का ज्ञान प्राप्त करें। साथ ही जो कहानियाँ आप ने पढ़ी, उन में से व्यक्तियों के नाम, वस्तुओं के नाम और जानवरों के नाम
	V <sub>2</sub> V <sub>3</sub> V <sub>4</sub> V <sub>5</sub> V <sub>6</sub> V <sub>6</sub> V <sub>6</sub> V <sub>7</sub>
2 6 A	अपनी रफ पुस्तिका में लिखें।
x 3	uke viuh jQ iqfLrdk esa fy[ksaA
MATHS B	• Learn the tables from 2-15
	• Just for fun: Cut and paste different types of geometrical shapes using colour
EN/C	papers in scrap book.
EVS	• Students to observe different trees / plants in their neighbourhood and paste or
NA GA	<ul> <li>trace six different types of leaves in the scrap book.</li> <li>Prepare a summer drink (mango panna, lemonade etc.) with the help of your</li> </ul>
	mother, and serve it to your family members. (Write the steps in order how you
6 5	have prepared it. Write two benefits of the drink. Click a picture and paste it in
	your scrap book.)
COMPUTER	• Visit the Google (with the help of parent) and search some important points
	about the city Gwalior and make a collage on it in your scrap book.
SPORTS SPORTS	• Walk everyday in the morning for 30 minutes. And write 5 of its benefits in
	your scrap book.
G.K.	• Make a collage of India's National symbols (at least five) in your scrap book.
VALUE	• Clean any one of the following areas and click some photographs and paste
EDUCATION	them in your scrap book:
	Your house, kitchen, or washroom, etc.
LANGUAGE	Read any animal story from The Panchatantra / Jataka Tales.
DEVELOPMENT	
SOCIAL	• Visit an orphanage and help the poor children by giving your old toys, books,
ACTIVITY	clothes, etc. Click pictures and paste them in your scrap book.
SUMMER VISIT	• Visit any of the following monuments with your family and also take
	photographs and paste them in your scrap book:
ART & CRAFT	Surya Mandir, Jai Vilas Palace, Gwalior Fort, Gujri Mahal, etc.
ANI & CRAFI	Make a decorative item using waste material.  Decorate your Heliday Assignment Same Burk and submit to the class toocher.
	<ul> <li>Decorate your Holiday Assignment Scrap Book and submit to the class teacher by 9<sup>th</sup> July 2022.</li> </ul>
S.T.E.M. FUN	Create/Display a science project/experiment. Watch the given videos to get some
	innovative ideas.
	https://www.youtube.com/watch?v=k8YtroKjVxo Click your picture while doing any one of the experiments and paste it in your scrap
	book.
NOTE:	


- Parental guidance and assistance for the task (for collecting and sorting information) may be there. Encourage your ward to actively involve himself/herself and enjoy doing the holiday homework.
- Revise the chapters completed in March and April.
- Best Assignments will be awarded. Originality of the work will be appreciated.
- Project/Home work will be assessed on the basis of neatness, creativity and originality of ideas.






SUBJECTS	<u>ASSIGNMENT</u>
ENGLISH	"Reading on a daily basis should become a routine as brushing your teeth
	before bedtime. Reading for pleasure on a daily basis can improve fluency and
	nurture a love for reading". So read one page of the English Text Book and
	Story Books.
HINDI	<ul> <li>सप्ताह में 3 बार एक पेज सुलेख करें एवं एक कहानी पढ़ें. कहानी का</li> </ul>
IIIIVDI	
	संदेश समझें और नए शब्दों का ज्ञान प्राप्त करें। साथ ही उन कहानियों से
6 - A	कठिन शब्दों को छाँटकर उन्हें अपनी रफ पुस्तिका में लिखें।
X B	Nk¡Vdj mUgsa viuh jQ iqfLrdk esa fy[ksaA
MATHS	Learn the tables from 2-15
	• Make 2 mathematical puzzles using shapes or digits in your scrap book and solve them separately.
	• Find out 10 amazing facts of the human body and write them in the scrapbook.
	Prepare a summer drink (mango panna, lemonade etc.) with the help of your
	mother, and serve it to your family members. (Write the steps in order how
	you have prepared it. Write two benefits of the drink. Click a picture and paste it in your scrap book.)
COMPUTE	Visit the Google (with the help of parent) and search some important points
	about the city Gwalior and make a collage on it in your scrap book.
SPORTS	Walk everyday in the morning for 30 minutes. And write 5 of its benefits in
	your scrap book.
G.K.	Make a collage of India's National symbols (at least five) in your scrap book.
VALUE	Clean any one of the following areas and click some photographs and paste
EDUCATION	them in your scrap book: Your house, kitchen, washroom, etc.
LANGUAGE	Read any fairy tales story from Cinderella/Rapunzel.
DEVELOPMENT	Read any rang tales story from emderena Rapunzer.
SOCIAL	Visit an orphanage and help the poor children by giving your old toys, l
ACTIVITY	clothes, etc. Click pictures and paste them in your scrap book.
SUMMER VISIT	Visit any of the following monuments with your family and also take
	photographs and paste them in your scrap book: Surya Mandir, Jai Vilas Palace, Gwalior Fort, Gujri Mahal, etc.
ART & CRAFT	Make a decorative item using waste material.
	Decorate your Holiday Assignment Scrap Book and submit to the class teacher
CRAFT 17	by <b>9</b> <sup>th</sup> <b>July 2022</b> .
S.T.E.M. FUN	Create/Display a science project/experiment. Watch the given videos to get some innovative ideas.
	https://www.youtube.com/watch?v=k8YtroKjVxo
	Click your picture while doing any one of the experiments and paste it in your scrap
Note:	book.

- Parental guidance and assistance for the task (for collecting and sorting information) may be there. Encourage your ward to actively involve himself/ herself and enjoy doing the holiday homework.
- Revise the chapters completed in March and April.
- Best Assignments will be awarded. Originality of the work will be appreciated.



<u>SUBJECTS</u>	<u>ASSIGNMENT</u>
ENGLISH	"Reading on a daily basis should become a routine as brushing your teeth
	before bedtime. Reading for pleasure on a daily basis can improve fluency and
	nurture a love for reading". So read one page of the English Text Book and
0.00	Story Books.
HINDI	Stick any picture on nature and create (write) your own poem in Hindi in your
	scrap book. (The poem should be of 6-8 lines.)
MATHS 6 A	• Learn the tables from 2-20
? 33 3	• Use your imagination and design any vehicle for the future. Draw the vehicle creatively using numbers in your scrap book.
EVS C B	• Animals are the amazing creation of the nature, but the number of legs varies in different species. Help your ward to observe the difference and paste
	pictures and name the living creatures with *two legs, *four legs, * six legs, * eight legs, *no legs (in the scrap book.)
	Prepare a summer drink (mango panna, lemonade etc.) with the help of your
Love	mother, and serve it to your family members. (Write the steps in order how you
	have prepared it. Write two benefits of the drink. Click a picture and paste it in your scrap book.)
COMPUTE	• Visit the Google (with the help of parent) and search some important points
	about the "Good Values In Your Life" and make a collage on it in your scrap book.
SPORTS	• Walk everyday in the morning for 30 minutes. And write 5 of its benefits in your scrap book.
G.K.	Make a list of countries and their flags with pictures (at least five) in your
	scrap book.
VALUE EDUCATION	Clean any one of the following areas and click some photographs and paste
EDUCATION	them in your scrap book:
LANGUAGE	Your house, kitchen, washroom, etc.  Read a moral story from The Panchatantra / Jataka Tales. Draw any character
DEVELOPMENT	and write 6-8 lines about that character in your scrap book.
SOCIAL	• Visit an orphanage and help the poor children by giving your old toys, books,
ACTIVITY	clothes, etc. Click pictures and paste them in your scrap book.
SUMMER VISIT	Visit any of the following monuments with your family and also take      The taggraphs and most a them in your govern healty.
	photographs and paste them in your scrap book: Surya Mandir, Jai Vilas Palace, Gwalior Fort, Gujri Mahal, etc.
ART & CRAFT	Make a decorative pen holder using waste material.
CRAETA A	Decorate your Holiday Assignment Scrap Book and submit to the class teacher by 9 <sup>th</sup> July 2022.
S.T.E.M. FUN	Create/Display a science project/experiment. Watch the given videos to get some
	innovative ideas. <a href="https://www.youtube.com/watch?v=k8YtroKjVxo">https://www.youtube.com/watch?v=k8YtroKjVxo</a>
	Click your picture while doing any one of the experiments and paste it in your scrap
Note:	book.

- Parental guidance and assistance for the task (for collecting and sorting information) may be there. Encourage your ward to actively involve himself / herself and enjoy doing the holiday homework.
- Revise the chapters completed in March and April.
- Best Assignments will be awarded. Originality of the work will be appreciated.
- Project/Home work will be assessed on the basis of neatness, creativity and originality of ideas.



<u>SUBJECTS</u>	ASSIGNMENT				
ENGLISH	Read the newspaper every day and pick out 5 new words from the articles. Write				
	down their meanings and frame your own sentences using the newly learnt words.				
	Write at least 20 new words in the scrap book.				
HINDI	<ul> <li>निम्न रामायण की चौपाईयों को अपनी स्केप पुस्तिका में लिखिए एवं याद कीजिए—</li> </ul>				
	चौपाई 1				
	मंगल भवन अमंगल हारी				
	द्वहु सुद्रसर्थ अजिर बिहारी॥1॥				
	आवार्थः- जो मंगल करने वाले और अमंगल हो दुरु करने वाले हैं,				
	वो दशरभ नंदन श्री राम है वो मुझपर अपनी कुपा करे।॥1॥				
(his	्रीपाई 2				
(0,0)	होइहि सोइ जो राम रचि राखा।				
	<u>को करि तर्क बढ़ावै</u> साखा॥ 2॥				
BOOK	भावार्थः- जो भगवान श्री राम ने पहले से ही रच रखा है,वही होगा।				
	हम्हारे कुछ करने से वो बदल नहीं सकता।॥2॥				
	् <sub>चौपाई</sub> 3				
	हो, जाकी रही भावना जैसी				
	प्रभु सुरति देखी तिन तैसी॥३॥ 🔘 🔪				
/ = 1	ि <u>भावार्थः- जिनकी जैसी प्रभू के लिए भावना</u> है				
6 A	्र उन्हें प्रभू उसी रूप में दिखाई देते हैं।॥३॥ चौपाई 4				
MATHS 9	जेहिके जेहि पर सत्य सनेह				
1 2	सो तेहि मिलय न कछ सन्देह्॥४॥				
X	भावार्थ:- सत्य को कोई छिपा नहीं सकता, सत्य का सूर्य उदय जरुर होता है।॥४॥				
B	mergino out more designed of the price of each ferminal				
	• Learn the tables from 2-20				
SCIENCE	• Watch National Geographic channel between 12:30 to 1:30 pm or 4:00 to 5:00 pm.				
	Write down 5 points on the programme you watched in your scrap book.				
10/50	• Prepare a summer drink (mango panna, lemonade etc.) with the help of your mother,				
	and serve it to your family members.				
SOCIAL	Paste a political map of India and locate the desert region with sand in your scrap				
SCIENCE	book. Discuss with your family members about the climate, festivals celebrated,				
	places to visit, food of that place and clothes worn by people in the desert. Write a few				
	lines and paste pictures of the same in your scrap book. Also make a list of things you				
	need to carry if you visit a desert.				


# **COMPUTER** Visit the Google and search some important points about the state Madhya Pradesh and make a collage on it in your scrap book. **SPORTS** Walk everyday in the morning for 30 minutes. And write 5 of its benefits in your scrap book. G.K. Collect the pictures of five sports personalities, paste them and write their names in your scrap book. VALUE Clean any one of the following areas and click some photographs **EDUCATION** and paste them in your scrap book: Your house, kitchen, washroom, etc. **LANGUAGE** Learn 50 antonyms and 50 synonyms. **DEVELOPMENT** Visit an Old Age Home and help the old citizens by sharing your precious time and **SOCIAL ACTIVITY** play some games with them so that they can feel better. Click pictures and paste them in your scrap book and also write some points about your experience. **SUMMER VISIT** Visit any museum in your home town or the place you are visiting either in India or abroad. Collect brochures about the museum and if possible take a picture of yourself along with your family with the museum in the background. (Paste the pictures and answer: Where, When, What, Why, How about the museum.) **ART & CRAFT** Make at least 3 paper craft items. Use eco friendly material to decorate the items. Decorate your Holiday Assignment Scrapbook and submit to the class teacher by 9<sup>th</sup> July 2022. Create/Display a science project/experiment. Watch the given videos to get some S.T.E.M. FUN innovative ideas.https://www.youtube.com/watch?v=k8YtroKjVxo Click your picture while doing any one of the experiments and paste it in your scrap


### Note:

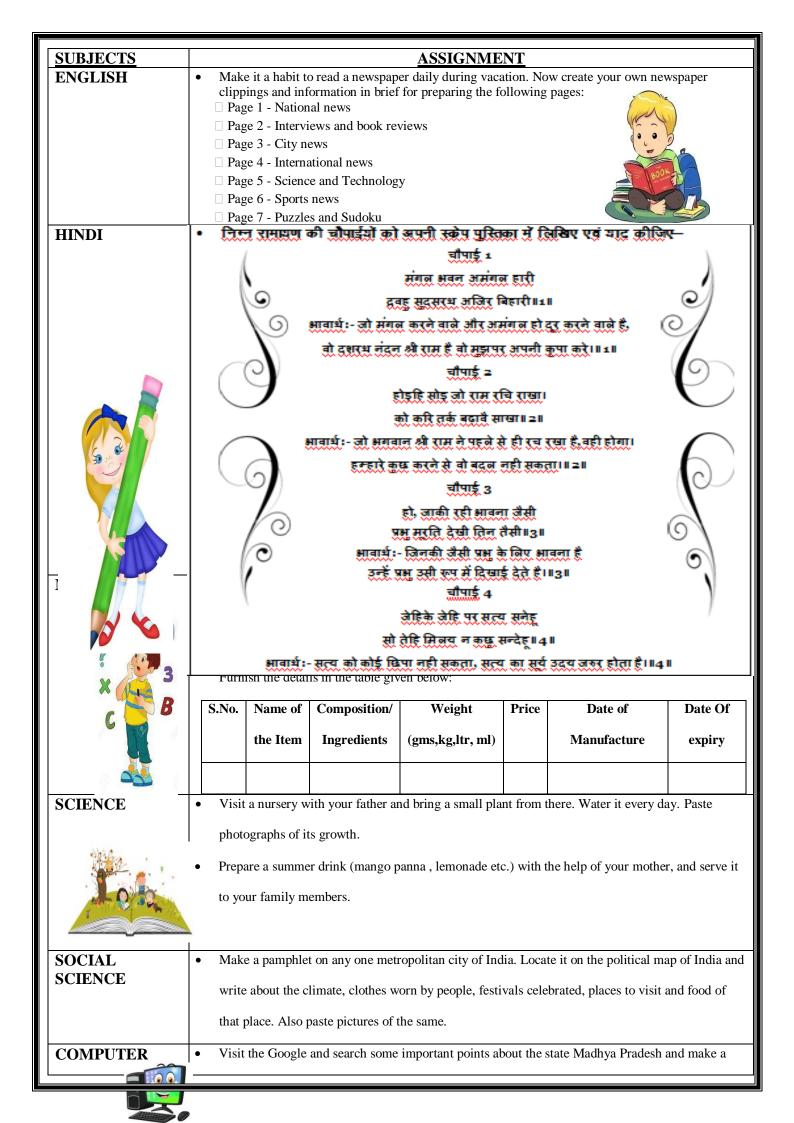
- Parental guidance and assistance for the task (for collecting and sorting information) may be there. Encourage your ward to actively involve himself / herself and enjoy doing the holiday homework.
- Revise the chapters completed in March and April.

book.

- Best Assignments will be awarded. Originality of the work will be appreciated.
- Project/Home work will be assessed on the basis of neatness, creativity and originality of ideas.









	collage on it in your scrap book.
SPORTS	• Walk everyday in the morning for 30 minutes. And write 5 of its benefits in your scrap book.
G.K.	Make a collage based on 'Unity in Diversity in India' in your scrap book.
VALUE EDUCATION	• Clean any one of the following areas and click some photographs and paste them in your scrap
EDUCATION	book: Your house, kitchen, washroom or a community park, etc.
LANGUAGE	Go with your mom to the market and buy a small story book of your own choice. Read one story
DEVELOPMENT	daily with your mom. Sketch your favourite character and write 6-8 lines about that character in
	your scrap book.
SOCIAL	Visit an Old Age Home and help the old citizens by sharing your precious time and play some
ACTIVITY	games with them so that they can feel better. Click pictures and paste them in your scrap book and
	also write some points about your experience.
SUMMER VISIT	• Visit any museum in your home town or the place you are visiting either in India or abroad.
*	Collect brochures about the museum and if possible take a picture of yourself along with your
	family with the museum in the background. (Paste the pictures and answer: Where, When, What,
	Why, How about the museum.)
ART & CRAFT	Make at least 3 paper craft items. Use eco friendly material to decorate the items.
	<ul> <li>Decorate your scrap book and submit to the class teacher by 9<sup>th</sup> July 2022.</li> </ul>
S.T.E.M. FUN	• Create/Display a science project/experiment. Watch the given videos to get some innovative ideas.
900	https://www.youtube.com/watch?v=k8YtroKjVxo
	Click your picture while doing any one of the experiments and paste it in your scrap book.


- Parental guidance and assistance for the task (for collecting and sorting information) may be there. Encourage your ward to actively involve himself / herself and enjoy doing the holiday homework.
- Revise the chapters completed in March and April.
- Best Assignments will be awarded. Originality of the work will be appreciated.
- Project/Home work will be assessed on the basis of neatness, creativity and originality of ideas.





SUBJECTS	ASSIGNMENT
ENGLISH	Prepare a project on famous Indian poets and their best known works.
HINDI	<ul> <li>समाचार पत्रों से विभिन्न प्रेरक प्रसंग एवं रोचक कड़ानियाँ एकत्रित करके एक पत्रिका तैयार कीजिए।</li> </ul>
	<ul> <li>भारत के अब तक के सभी प्रधानमंत्रियों के क्रमानुसार नाम चित्र सहित पत्रिका तैयार कीजिए।</li> </ul>
MATHS	<ul> <li>Go shopping! You can do it! Ask mom to give the list of items to be bought from the super market/grocery shop or any other shop. Buy the items. Calculate:</li> <li>1. Make a list of items that you bought along with the prices. How much did your pay towards the bill.</li> <li>2. Pick up the requirement of Dal for one month, estimate the amount to be spent for the dal for the whole year. (Find out the price of dal/kg.)</li> <li>3. Make a list of toiletries. (soaps, toothpaste, brushes, etc.) How much are you spending for the above per month?</li> </ul>
SOCIAL SCIENCE	<ul> <li>4. Are you buying any junk food? If you avoid, how much money can you save per month?</li> <li>How about Pleasure Trips! Visit a Historical monument / a museum / a National Park / any place of interest. Test your Photographic skill. Do remember to make a note of your visit in your diary. A report with <ul> <li>(a) the location, (b) historical significance, (c) your opinion about the place with best photograph would make your trip a memorable one.</li> </ul> </li> </ul>
SCIENCE	• Experiments Fascinate! Try some simple experiments – water, air, light, magnetism, sound, electricity, soil, etc. You may refer the books or browse the net. Prepare a working model.
COMPUTER	Make a power point presentation on "Online Education. You can take help from Google.
SANSKRIT	xhrk ds ik;p 'yksd fyf[k, ,oa ;kn dhft,A
SPORTS	<ul> <li>Write &amp; Learn atleast 10 YogaAsans with their benefits.</li> <li>Make a very colourful project on Olympic Games, paste or draw pictures wherever required, include the following topics-*History of Ancient Olympics,*Modern Olympics Games,*Olympic flags, *The flame/torch, *The motto &amp; maxim, *Olympic Values or Ideals</li> </ul>
G.K.	Prepare a list of Cabinet Ministers. Also paste their photographs.
VALUE EDUCATION	• Clean any one of the following areas and click some photographs and paste them on A4 size paper and put it in the folder:  Your house, kitchen, washroom or a community park, etc.
LANGUAGE DEVELOPMENT	Prepare a list of 50 words along with their meanings and learn them.
SOCIAL ACTIVITY	Visit a Sanatorium and help the patients by giving them glucose packets, sanitary pads, wipes, or some medicinal items, or some health conscious food items. Click pictures and paste them.
SUMMER VISIT	• Explore a new place unknown to you. Click photographs and write a paragraph about the place.
ART & CRAFT	<ul> <li>Make any three decorative items using best out of waste.</li> <li>Create &amp; decorate your Holiday Assignment Folder and submit to the class teacher by 9<sup>th</sup> July 2022.</li> </ul>
S.T.E.M. FUN	Create/Display a science project/experiment. Watch the given videos to get some innovative ideas- <a href="https://youtu.be/i0-2F-XhGmo">https://youtu.be/i0-2F-XhGmo</a> Click your picture while doing any one of the experiments and paste it on A4 size sheet.


- Parental guidance and assistance for the task (for collecting and sorting information) may be there. Encourage your ward to actively involve himself / herself and enjoy doing the holiday homework.
- Revise the chapters completed in March and April.
- Best Assignments will be awarded. Originality of the work will be appreciated.
- Project/Home work will be assessed on the basis of neatness, creativity and originality of ideas.
- Assignments of all subjects to be done on separate colourful sheets of A4 size and compiled together in a decorated folder.



<b>SUBJECTS</b>	ASSIGNMENT
ENGLISH	Prepare a questionnaire to interview any Bollywood Actor.
HINDI	<ul> <li>विज्ञापन लेखन – किन्हीं पाँच घरेलू उत्पादों जैसे दंत मंजन, साबुन, खद्य सामग्री, आदि को</li> </ul>
	लेकर अधिकतम 50 शब्दो में उनके चित्रों सहित विज्ञापन बनाइए।
	• मेरे पन्ने— अपने जन्मदिवस के सुखद पलों को डायरी विधा में लिखें। आपने जो तैयारियाँ की,
	जो भी अनुभव किया उस दिन के सुखद क्षणों के पाँच पन्ने लिखें एवं उन्हें विभिन्न रंगों से
	**** *** ****** ***** **** *** *** ***
	सजाइऐ। शरायक तरक रच,त्रामुत्ता चाम तरक रात्राम श्वापमात्राच मक्ता माम वक म्यून्ताम त्रात्रात्रक वक
	ikįp iuus tylksa ,oa mugsa tothkuu jaxkksa is itkb,sa
MATHS	Make any 'Mathematical Toy' using trash and give a catchy name to it.
	• Collect data of any 5 contact numbers of your family members and write them into
	Indian & International System of Numeration by using commas in appropriate places.  Also write their expanded form.
SOCIAL	How about Pleasure Trips! Visit a Historical monument / a museum / a National Park /
SCIENCE	any place of interest. Test your Photographic skill. Do remember to make a note of your
	visit in your diary. A report with
	(a) the location, (b) historical significance, (c) your opinion about the place with best
	photograph would make your trip a memorable one.
SCIENCE	• Experiments Fascinate! Try some simple experiments – water, air, light, magnetism, sound,
	electricity, soil, etc. You may refer the books or browse the net. Prepare a working model.
COMPUTER	Make a power point presentation on "Online Education.
SANSKRIT	<ul> <li>xhrk ds ikip 'yksd fyf[k, ,oa ;kn dhft,A</li> </ul>
SPORTS	Make a project on Common Injuries in Games & Sports".
	*Types of Injuries, *First Aid, *Prompt Steps Required, *Later Management
	Write & Learn atleast 10 Yoga Asans with their benefits.
G.K.	Prepare a list of Cabinet Ministers. Also paste their photographs.
VALUE	• Clean any one of the following areas and click some photographs and paste them on A4
EDUCATION	size paper and put it in the folder:
*	Your house, kitchen, washroom or a community park, etc.
LANGUAGE	Prepare a list of 50 words along with their meanings and learn them.
DEVELOPMENT	
SOCIAL	Visit a Sanatorium and help the patients by giving them glucose packets, sanitary pads,
ACTIVITY	wipes, or some medicinal items, or some health conscious food items. Click pictures and paste them.
SUMMER VISIT	Explore a new place unknown to you. Click photographs and write a paragraph about the
SOMMER VISIT	place.
ART & CRAFT	Make any three decorative items using best out of waste.
	<ul> <li>Create &amp; decorate your Holiday Assignment Folder and submit to the class teacher by 9<sup>th</sup></li> </ul>
	July 2022.
S.T.E.M. FUN	Create/Display a science project/experiment. Watch the given videos to get some
	innovative ideas-https://youtu.be/i0-2F-XhGmo
	Click your picture while doing any one of the experiments and paste it on A4 size sheet.

- Parental guidance and assistance for the task (for collecting and sorting information) may be there. Encourage your ward to actively involve himself / herself and enjoy doing the holiday homework.
- Revise the chapters completed in March and April.
- Best Assignments will be awarded. Originality of the work will be appreciated.
- Project/Home work will be assessed on the basis of neatness, creativity and originality of ideas.
- Assignments of all subjects to be done on separate colourful sheets of A4 size and compiled together in a decorated folder.

HAVE A GREAT VACATION AND ENJOY YOURSELF



SUBJECTS		ASSIGNMENT
ENGLISH	•	Prepare a questionnaire to interview any Bollywood Actor.
HINDI	•	विज्ञापन लेखन— किन्हीं पाँच घरेलू उत्पादों जैसे दंत मंजन, साबुन, खद्य सामग्री, आदि को
		लेकर अधिकतम 50 शब्दो में उनके चित्रों सहित विज्ञापन बनाइए।
	•	मेरे पन्ने— अपने जन्मदिवस के सुखद पलों को डायरी विधा में लिखें। आपने जो तैयारियाँ
		की, जो भी अनुभव किया उस दिन के सुखद क्षणों के पाँच पन्ने लिखें एवं उन्हें विभिन्न रंगाों
		से सजाइए।
		Tytisan vinus ins 10,nij,nj unj ins 1 ini vuqi ins 10,n ini inu us iqini
		{k.kksa ds ik¡p iUus fy[ksa ,oa mUgsa fofHkUu jaxkksa ls ltkb,sA
MATHS	•	Make a 'Mathematical e-Newspaper.' Write the application of Maths in daily life
		along with pictures. Also add various puzzles, games, symbols having geometrical shapes, etc.
	•	We are surrounded by several Logos that are made up of geometrical shapes. For
		example, given below is a log of Mitsubishi Motors which is made up of 3 Rhombus.
		Similarly, find and draw minimum two logos of any company/brand
		which are made up of geometrical shapes. Also create a logo for your
		dream gadget using mathematical shapes and write any two uses of the
		gadget in real life.  MITSUBISHI  MOTORS
SOCIAL SCIENCE	•	How about Pleasure Trips! Visit a Historical monument/a museum / a National Park /
		any place of interest. Test your Photographic skill. Do remember to make a note of
		your visit in your diary. A report with
		(a) the location, (b) historical significance, (c) your opinion about the place with best
CCIENCE		photograph would make your trip a memorable one.
SCIENCE	•	Experiments Fascinate! Try some simple experiments – water, air, light, magnetism, sound, electricity, soil, etc. You may refer the books or browse the net. Prepare a
		working model.
COMPUTER	•	Make a power point presentation on "Online Education."
SANSKRIT	•	xhrk ds ikip 'yksd fyf[k, ,oa ;kn dhft,A
SPORTS	•	Make a project on Common Injuries in Games & Sports".
		*Types of Injuries, *First Aid, *Prompts Steps Required, *Later Management
	•	Write & Learn atleast 10 YogaAsans with their benefits.
G.K.	•	Prepare a list of Cabinet Ministers. Also paste their photographs.
VALUE	•	Clean any one of the following areas and click some photographs and paste them on
EDUCATION		A4 size paper and put it in the folder:
		Your house, kitchen, washroom or a community park, etc.
LANGUAGE DEVELOPMENT	•	Prepare a list of 50 words along with their meanings and learn them.
SOCIAL ACTIVITY	•	Visit a Sanatorium and help the patients by giving them glucose packets, sanitary pads, wipes,
		or some medicinal items, or some health conscious food items. Click pictures and paste them.
SUMMER VISIT		Explore a new place unknown to you. Click photographs and write a paragraph about
		the place.
ART & CRAFT	•	Make any three decorative items using best out of waste.
	•	Create & decorate your Holiday Assignment Folder and submit to the class teacher
		by <b>9</b> <sup>th</sup> <b>July 2022</b> .
S.T.E.M. FUN	•	Create/Display a science project/experiment. Watch the given videos to get some
		innovative ideas-https://youtu.be/i0-2F-XhGmo
		Click your picture while doing any one of the experiments and paste it on A4 size
		sheet.

- Parental guidance and assistance for the task (for collecting and sorting information) may be there. Encourage your ward to actively involve himself / herself and enjoy doing the holiday homework.
- Revise the chapters completed in March and April.
- Best Assignments will be awarded. Originality of the work will be appreciated.
- Project/Home work will be assessed on the basis of neatness, creativity and originality of ideas.
- Assignments of all subjects to be done on separate colourful sheets of A4 size and compiled together in a decorated folder.

HAVE A GREAT VACATION AND ENJOY YOURSELF